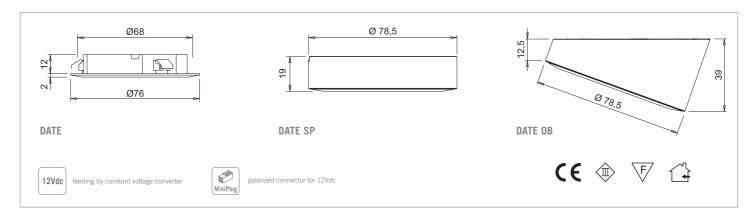
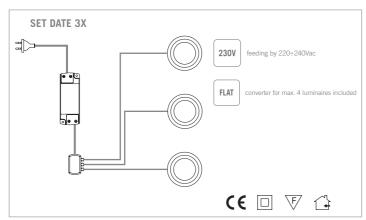
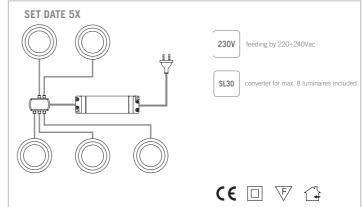


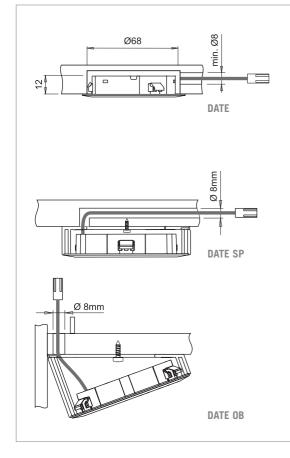
CONFIGURATIONS







INSTALLATION



BUILT-IN INSTALLATION: DATE

DATE is flush-mounted with a blind or through hole on wood panels. The fastening system is quick, without the use of tools, by three lateral pressure springs. The 2000mm exit cable is equipped with a quick connector. It can exit radially or axially on the supporting surface and it does not create further encumbrance.

SURFACE INSTALLATION: DATE SP e DATE OB

Two types of spacers allow surface mounting. The DATE SP version ensures the symmetrical projection. The DATE OB version , with asymmetrical projection, allows to install the spotlight on the surface of the wall and to easily hide the fixture's cable at the back of the cabinet.