






LEDYE

Domus Line design

LED profile for recessed installation

Materials: aluminium, PMMA, thermoplastic polymers Finishes: aluminium Lighting source: HE LED module (120 LED/m) UHE LED module (240 LED/m) - on request Wiring: 2000mm Application type: under cabinet, under shelf Installation: recessed



Colour appearance	natural white		
Colour temperature	4300 K		
Luminous efficiency	85 lm/W		
CDI	$P_2 > 90$		

4300 K	
85 lm/W	
Ra ≥ 80	
	85 lm/W

Colour appearance	warm wh
Colour temperature	3100 K
uminous efficiency.	85 lm/W
CRI	Ra ≥ 80


Colour temperature Luminous efficiency

Colour appearance super warm white 2700 K 85 lm/W **CRI** Ra ≥ 80

white

* values referring to LEDYE HE 1130mm







with touch dimmer switch

Code		Length	Watt & Volt	Finish		
	1215005_*/HE	380mm	2,9W @ 24Vdc	aluminium		
	1215105_*/HE	530mm	4,3W @ 24Vdc	aluminium		
	1215205_*/HE	830mm	7,2W @ 24Vdc	aluminium		
	1215305_*/HE	1130mm	10,1W @ 24Vdc	aluminium		

Oada Liahtaalauut			
Code	Light colour*		
Ν	natural white		
В	warm white		
B1	super warm white		

CONVERTER NOT INCLUDED. TO BE ORDERED SEPARATELY.



(N) This drawing shows the profile's overall dimensions. See installation manual for more details.

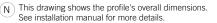


LEDYE HE IFR

with presence senso	r (PIR)				
Code	Length	Watt & Volt	Finish	Code	Light colour*
1215405_*/HE	380mm	3,3W @ 24Vdc	aluminium	N	natural white
1215505_*/HE	530mm	4,3W @ 24Vdc	aluminium	В	warm white
1215605_*/HE	830mm	7,2W @ 24Vdc	aluminium	B1	super warm white
1215705_*/HE	1130mm	11,4W @ 24Vdc	aluminium		Super warm write

CONVERTER NOT INCLUDED. TO BE ORDERED SEPARATELY.





(N)

LEDYE is a symmetrically light projecting profile for recessed installation on milled grooves only 12 mm deep. It is supplied with a 2,000-mm power cord and Micro24 polarised connector as standard. LEDYE is ideal for installation under cabinets and shelves. Custom versions for through-milled grooves are available on request.





LEDYE HE TD with touch dimmer switch

LEDYE HE TD has an electronic touch dimmer switch, which adjusts the brightness and turns the luminaire on and off "at a touch".



LEDYE HE IFR with presence sensor

LEDYE HE IFR's passive infrared sensor detects movement and temperature changes within a symmetrical cone of around 80 degrees. See the infographic for more details on the operation and correct installation of LEDYE HE IFR.







¹ For UL-certified model codes, see the American standard LED collection catalogue, also available at www.domusline.com.

LEDYE profile alone with relative

accessories (screen and heads) for customisation also available.

For details consult the Flexyled

www.domusline.com

collection catalogue available also on

For LED converters and accessories see page 76 or consult the **Domus**







SMART FITTING SYSTEM

LEDYE is equipped with a smart fitting system using a steel clip with lateral pressure. This allows the profile to be installed quickly with no need for glue. The system also means the profile can easily be removed from the milled groove if necessary.

IFDYF