



LED profile for under-cabinet lighting

Materials:

aluminium, polycarbonate, thermoplastic polymers

Finishes:

aluminium, black matt

Light source:

SMD LED module

Wiring:

NV (for continuous row)

Application type:

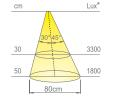
under cabinet

Installation:

surface

W0LF is a modular LED profile with an **integrated 220-240 Vac LED converter** for under-cabinet installation. Equipped with diffuser with asymmetrical projection of the light beam, switch and connection system in continuous line.





Colour appearancenatural whiteColour temperature3900 KLuminous efficiency75 lm/WCRIRa ≥ 80

* values referring to WOLF 1200mm

14 www.domusline.com





WOLF

Code


with on/off switch

13260__*N

13261__*N

13262__*N

13263__*N



natural white

Code	Finish*
05	aluminium
32	black matt

BUILT-IN LED CONVERTER. POWER CORD TO BE ORDERED SEPARATELY.

18W @ 230Vac








Length

450mm

600mm

900mm

1200mm



WOLF

cables

Rif.	Code	Model	Length
Α	11623*/200/S	power supply cable	2000mm
В	11624*/15/S	interconnecting cable	150mm
В	11624*/50/S	interconnecting cable	500mm
В	11624*/100/S	interconnecting cable	1000mm

Code	Finish*
01	white
03	black



DETAIL OF THE BACK-TO-BACK CONNECTOR

WOLF can be fitted in continuous rows, thanks to a special **back-to-back connector** integrated in each luminaire.



POWER CORD EXITING BACK

The power cord (supplied separately) can exit the profile radially, axially, in parallel or perpendicularly, making it easier to conceal behind a cabinet.



DETAIL OF THE ON/OFF SWITCH

WOLF is quick and easy to install using the two screws supplied.



POWER CORD EXITING PARALLEL

FINISHES



ALUMINIUM (code 05)



BLACK MATT (code 32)

www.domusline.com